

Optima basin shroud MC027003

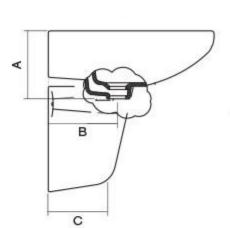
version 01

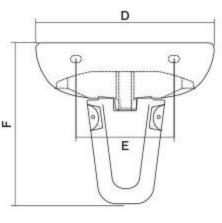
date 13/08/2018

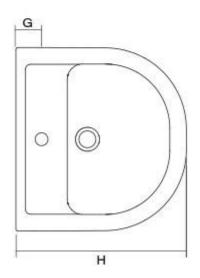


FEATURES

 Shroud to suit 500mm & 600mm Optima basins







1	500	600
Α	195	200
В	180	190
С	200	200
D	500	595
E	270	275
F	495	495
G	75	75
Н	455	480

meco international pty ltd.

meco.com.au

for all sales & product inquiries email sales@meco.com.au or call (02) 9618 6999

*all measurements are subject to accepted manufacturing tolerances. please check actual product dimensions prior to installation, meco international pty ltd reserves the right to change specifications at any time without giving prior notification.